

Big or small, ponds for all



Adding a pond is one of the best things you can do for wildlife in your garden

We're losing our ponds, rivers and streams at a rapid rate. The loss or degradation of these places – to development, drainage and intensive farming – is linked to a huge decline in wildlife, from frogs and toads, to water voles and insects.

How you can help

Not all is lost. There is a lot we can do in our own gardens and communities to help. Even a small pond can be home to an interesting range of wildlife, including damsel and dragonflies, frogs and newts. It could also become a feeding ground for birds, hedgehogs and bats – the best natural garden pest controllers!

Think big, start small

Your pond needn't be big. A washing-up bowl, a large plant pot, or a disused sink could all be repurposed as ponds, providing you make sure creatures can get in and out. See page 5 for a step-by-step on making your pond.

As underwater larvae, dragonflies will eat any animal smaller than themselves, including tadpoles.

Frogs have the

ability to

breathe

through

their skin,

which lets them stav

under water without

drowning.

Dragonflies have extremely good vision, making them

great predators

of smaller flying insects.

dragonflies hold
their wings out flat
from their body, like a
plane, while damselflies
fold their wings up
behind them.

When resting.

Amphibians travel to find the best home, often up to 500m from their breeding site.

Did you know?

Fish are voracious eaters of

newt eggs and frog spawn

and can have a negative effect on the nature of a garden pond.

A healthy garden pond is likely to support a greater range of wildlife than any other feature in your garden.

The tropical waterlily, **Victoria amazonica**, has leaves that

grow up to 15cm per day

to a total of up to **3m in diameter.** Mature leaves
can hold the weight of
a child.

www.wildaboutgardens.org.uk

www.wildaboutgardens.org.uk

Don't introduce frogs, fish or even water from another pond as this can spread disease

Mini ponds



to build

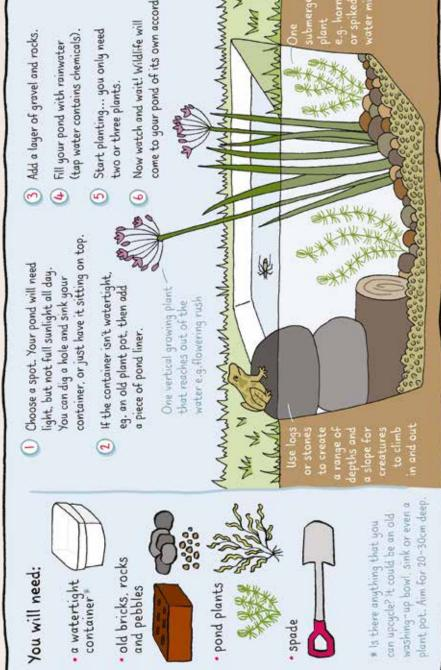
If you don't think you have space for a pond, think again

Mini ponds are incredibly valuable for wildlife, and a network of small ponds in a neighbourhood could be better than just a few large ones. Not only that but they are cheap, easy to create and even easier to take care of. Mini ponds can be constructed from a whole range of containers!

Your upcycled pond

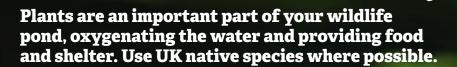
Your pond will need a wide 'neck' so wildlife can get in and out. Other than that, the shape really doesn't matter! Sink your pond or add a ramp for creatures to access. Be creative – is there anything that you could upcycle, such as a washing-up bowl, wheelbarrow basin, sawn-off plastic dustbin, half barrel, rubber trug, large plant pot or sink?





www.wildaboutgardens.org.uk

Planting your pond



The basics

Growing pond plants in containers is a good option for a smaller pond as it keeps them from spreading. Aquatic baskets usually have lattice sides to allow water, air and other gases to flow through. Unless the mesh is very fine, they should also be lined with hessian or fabric to prevent the soil washing out.

- Choose an aquatic compost or use a mix of sand and gravel.
- To stabilise taller plants place large rocks and stones in the base of containers.
- Plants should be planted to the same soil-depth as in the original container.
- Firm plants in well and then apply a thin layer of grit or fine gravel.
- Floating plants can be placed gently on the water's surface. Separate large clumps and aim for one plant per square metre.

At the edge:

These plants are good for shallower parts and edges of your pond (up to a water depth of 5cm).

Marsh marigold (*AGM)

(Caltha palustris) Large golden flowers in March

Water plantain

(Alisma plantago-aquatica) May overwhelm small ponds

Lesser spearwort

(Ranunculus flammula) Bright yellow flowers, bold blue-green leaves

Water forget-me-not

(Myosotis scorpioides) Blue flowers in May.

Floating plants and waterlilies:

These plants offer a perch for animals such as frogs and bees.

Frogbit

(Hydrocharis morsus-ranae)
Small white flowers

Water soldier

(Stratiotes aloides)
Floats just below surface.
May overwhelm small ponds

White waterlily

(Nymphaea alba)
Only suitable for larger ponds.

Submerged plants:

Otherwise known as oxygenators, they will keep your water healthy. They are not essential for a small pond.

Water-crowfoot

(Ranunculus aquatilis) White flowers in May

Water violet

(Hottonia palustris) Lilac flowers in summer

Pillwort

(Pilularia globulifera)

Willow moss

(Fontinalis antipyretica)
Best planted attached to a stone.

Plants for small ponds:

Miniature waterlily (*AGM)
(Nymphaea 'Pygmaea Helvola')

Lesser spearwort

(Ranunculus flammula)

Starwort

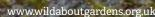
(Callitriche stagnalis)

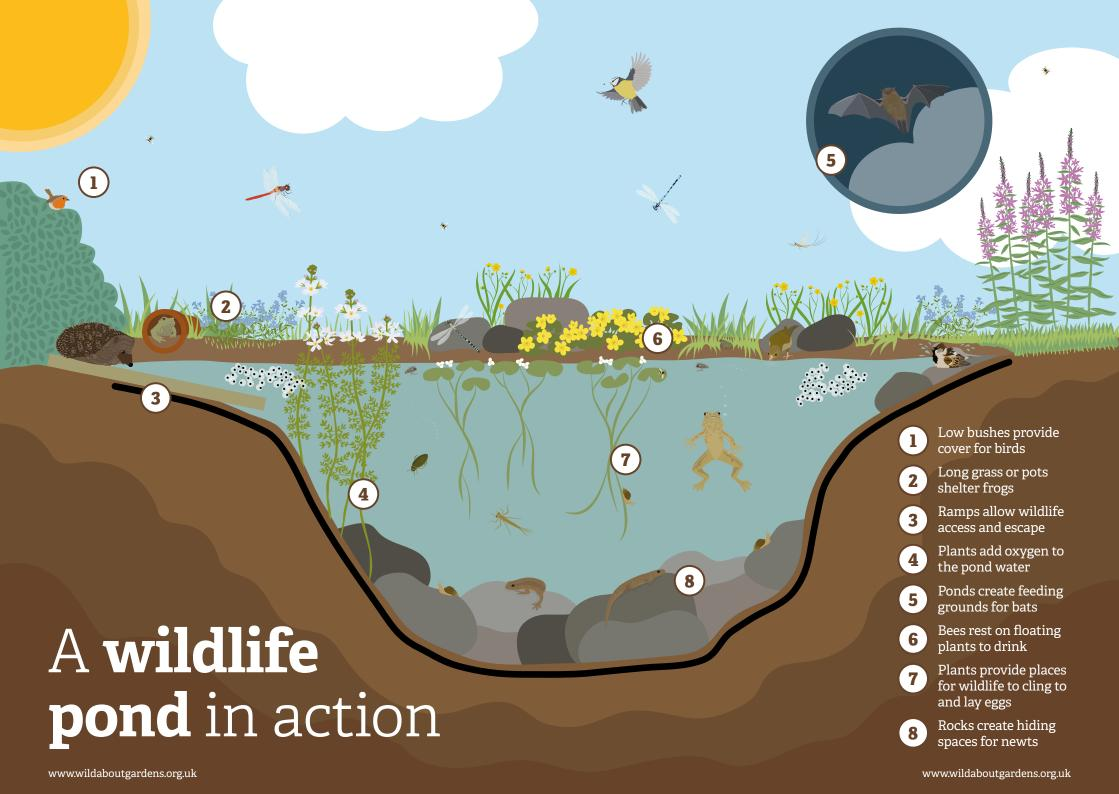
Flowering rush

(Butomus umbellatus).

*AGM

RHS Award of Garden Merit





Great diving beetle Toad Water snail Water boatman Common darter Pond skater dragonfly Common blue Smooth newt damselfly Froglet Mayfly

Make a wildlife pond



* Look for a spot with plenty of sun, ideally with some shade in the afternoon Try to avoid trees nearby, as fallen leaves can block up a pond.

Pond identification

Looking after your pond year-round

Spring

Put in barley straw pads to help reduce problems with algae. Try not to disturb your pond too much at this time, there is a lot of activity below the surface. Introduce any new plants where needed from mid-spring. You can divide plants and compost any excess.

Summer

the pond.

Evaporation is normal, but if water levels drop low, top it up with rain water. Keep grass around the pond long to shelter young frogs.

Cut back vigorous plants and remove duckweed. Blanketweed can also be pulled out in small amounts at a time, but be careful to check for trapped newts, water boatmen, or other creatures. If you notice this, swill the weeds in a bucket with pond water before adding the wildlife back to

Autumn

If you need to carry out any maintenance work, such as removing silt, do it now while the pond is less active. Plants will also die back at this time. Allow the pond enough light by removing excess fallen leaves and cutting back overhanging branches.

Winter

Freezing over is normal and unlikely to reduce oxygen levels too much in a healthy pond. A mini pond could be insulated with bubble wrap, kept close to the house, or sunk into the ground to help prevent it freezing. Avoid smashing the ice as shards could cause damage.

If your pond is the only drinking source for wildlife then leave a ball in the water to keep an ice

free section near the edge.

Alternatively melt a hole by holding a pan of hot water on the surface. Brush off any fallen snow from the surface of your pond to allow light to reach the water.

www.wildaboutgardens.org.uk





Your top pond tips

Safety first:

If you are worried about smaller people or pets, consider covering your pond with a wire grid that also allows frogs in and out, or if it is larger, a fence to surround it. Avoid netting as animals might get caught.

2. Sharing's not caring:

Avoid sharing water between ponds, as this can **transfer disease or invasive species.**

3. **Leave the fish:**

It's best **not to add fish** to your pond as **they can pollute the water** and eat the other plant and animals.

4. **Timed splash:**

You can start your pond at any time of the year, but if you do it in autumn or winter it will be ready for the flurry of activity in the spring.

5. How big?

A 2m by 2m and 60cm deep garden pond is perfect for overwintering frogs. A mini pond 20-30cm-deep will also be valuable for wildlife.

6. **Beat the blanketweed:**

Adding lavender or barley straw to your pond in spring can help keep it free of algae and blanketweed.

Remove the straw at the end of the season to avoid it rotting.

About Us

The Wildlife Trusts and the RHS set up Wild About Gardens to celebrate wildlife gardening and to encourage people to act for nature. Over the past 50 years we've seen declines in two thirds of the UK's plant and animal species. Many of our common garden visitors – including hedgehogs, house sparrows and starlings – are increasingly under threat.

To discover more about wildlife gardening and creating the perfect pond for you visit us online. You can also sign up to our monthly newsletter or follow us on social media to receive updates and ideas on all things wild about gardens.







wildaboutgardens.org.uk | facebook.com/groups/WildAboutGardens | @WildAbtGardens

The Wildlife Trusts

No matter where you are in the UK, there is a Wildlife Trust inspiring people about the natural world and saving, protecting and standing up for wildlife and wild places near you. We believe that people are a part of nature; everything we value ultimately comes from it and everything we do has an impact on it.

Supported by more than 800,000 members, together The Wildlife Trusts care for 2,300 diverse and beautiful nature reserves. The nature reserves we look after are home to ancient undisturbed soils, and our members help us to protect them. We work to inspire and empower people to take action in their lives to help wildlife.

email: info@wildlifetrusts.org Online: wildlifetrusts.org

@WildlifeTrusts(f) /wildlifetrusts

(thewildlifetrusts

Registered Charity No 207238

Front cover image @Ross Hoddinott/naturepl.com Illustrations by Corinne Welch Thank you to Freshwater Habitats Trust and Froglife for advice and assistance

The Royal Horticultural Society

For more than 210 years, the RHS has been the force behind gardening in the UK. Our aim is to enrich everyone's life through plants, and to make the UK a greener and more beautiful place. We believe everyone in every village, town and city should benefit from growing - for stronger, healthier and happier communities.

Our work in education, science and communities is only possible thanks to the generous support of our visitors, members, partners, donors and sponsors. With your help we can harness the power of horticulture, one gardener at a time.

email: membership@rhs.org.uk Online: rhs.org.uk

@The RHS

/rhshome

the rhs

rhshome

Registered Charity No 222879/SC038262



